

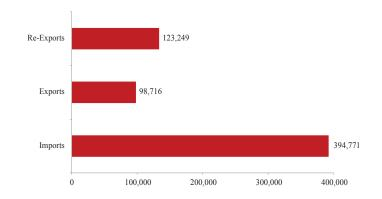


Non-Oil Foreign Trade

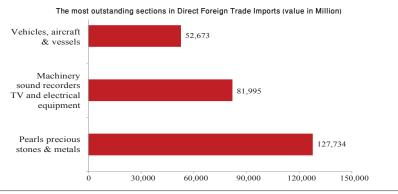
Till Third Quarter 2016_ Emirate of Dubai

Direct Foreign Trade

- Direct Foreign Trade Imports amounted 394,771 Million AED Till Third Quarter 2016, with contribution of 64.0%.
- Direct Foreign Trade Exports amounted 98,716 Million AED Till Third Quarter 2016, with contribution of 16.0%.
- Direct Foreign Trade Re-Exports amounted 123,249 Million AED Till Third Quarter 2016, with contribution of 20.0%.



• Till Third Quarter 2016, Pearls, precious stones and metals obtain the lead in Imports with amount of 127,734 Million AED and contribution of 32.4%, then Machinery, sound recorders, tv and electrical equipment amounted to 81,995 Million AED with contribution of 20.8%, followed by Vehicles, aircraft and vessels amounted to 52,673 Million AED with contribution of 13.3%.

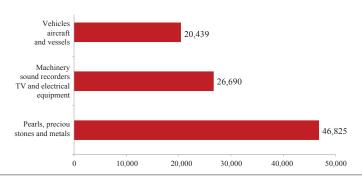


• Till Third Quarter 2016, Pearls, precious stones and metals obtain the lead in Exports with amount of 53,409 Million AED and contribution of 54.1%, then Base metals and articles of base metals amounted to 18,856 Million AED with contribution of 19.1%, followed by Prepared foodstuffs amounted to 5,070 Million AED with contribution of 5.1%.



• Till Third Quarter 2016, Pearls, precious stones and metals obtain the lead in Re-Export with amount of 46,825 Million AED and contribution of 38.0%, then Machinery, sound recorders, tv and electrical equipment amounted to 26,690 Million AED with contribution of 21.7%, followed by Vehicles, aircraft and vessels amounted to 20,439 Million AED with contribution of 16.6%.

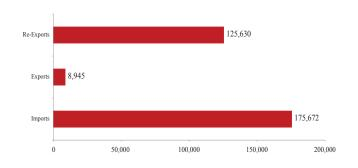






Free Zone Trade

- Imports amounted to 175,672 Million AED and contributed 56.6% of Free Zone Trade Till Third Quarter 2016.
- Exports amounted to 8,945 Million AED and contributed 2.9% of Free Zone Trade Till Third Quarter 2016.
- Re-Exports amounted to 125,630 Million AED and contributed 40.5% of Free Zone Trade Till Third Quarter 2016.



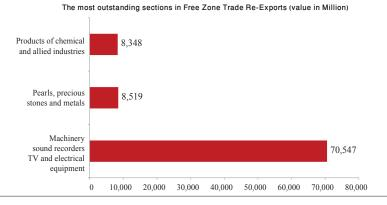
 Till Third Quarter 2016, machinery, sound recorders, tv and electrical equipment obtain the lead in Imports of Free Zone Trade with amount of 85,482 Million AED and contribution of 48.7%, then mineral products amounted to 14,986 Million AED with contribution of 8.5%, followed by products of chemical and allied industries amounted to 11,853 Million AED and contribution of 6.7%.



• Till Third Quarter 2016, prepared foodstuffs obtain the lead in Exports of Free Zone Trade with amount of 3,072 Million AED and contribution of 34.3%, then Machinery, sound recorders, tv and electrical equipment amounted to 1,698 Million AED with contribution of 19.0%, followed by Base metals and articles of base metals amounted to 1,056 Million AED and contribution of 11.8%.



• In 2016, machinery, sound recorders, tv and electrical equipment obtain the lead in Re-Export of Free Zone Trade with amount of 70,547 Million AED and contribution of 56.2%, then pearls, precious stones and metals amounted to 8,519 Million AED with contribution of 6.8%, followed by products of chemical and allied industries amounted to 8,348 Million AED and contribution of 6.6%.





Custom Warehouse Trade

- Imports amounted to 23,366 Million AED and contributed 95.0% of Custom Warehouse Trade Till Third Quarter 2016.
- Exports amounted to 1,223 Million AED and contributed 5.0% of Custom Warehouse Trade Till Third Quarter 2016.

